

APPLICATION INSTRUCTIONS

FiberPlus

FiberPlus can be printed with sublimation ink. It gets its pleasant textile surface from the unique microfibre flock used. It also has high elasticity and an excellent touch.





 Print mirrored on suitable sublimation paper (with registration marks)





Transfer the sublimation pigments



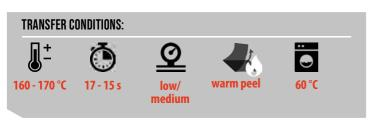


3. Cut contour





4. Weed design



5. Transfer, remove tape, done!

Recommended transfer tape: FlockTape Connected designs can also be transferred without tape.



 Description
 50 sheets

 50 cm
 25 m & 10 m
 A3 & A4

Store in a cool and dry place; protect against the influence of light when stored. We recommend not to exceed a storage period of 36 months. The technical specifications rest on extensive tests and technical research. Due to the variety of possible influences during refinement, and use, the specifications should be viewed as reference values. We recommend a suitability test on the original material. A legally binding warranty of specific characteristics cannot be derived from our specifications.